


Family Owned and Operated for over 30 Years

**The Plumbing Dr.** has been honored by **Washingtonian Magazine** and **Consumer Checkbook** as one of the top-rated plumbing services in the region.

1063-B W. Broad Street • Falls Church, VA 22046 Phone: 703.525.9280 • www.theplumbingdr.com

The Virginia Plumbing and Mechanical Inspectors Association welcomes you to its

# 52<sup>nd</sup> Annual School of Instruction



April 8, 9 & 10, 2015 Front Royal, Virginia

#### **CONTENTS**

- Advertisers Index / 3
- President's Corner / 4
  - SOI Schedule / 6
- VPMIA's Foundation / 8
  - Strategic Plan / 8
- Constitution and By-Laws / 12
  - Acknowledgements / 23
  - Officers, Directors and Committee Chairmen / 24
- \* How Spa and Pool Circulation Systems Work / **25** 
  - Awards / 29
- \*Implementing Manual S 2014 / 30
  - Tabletop Exhibitors / 35
    - Past Presidents & Charter Members / **35** 
      - Ladies Auxiliary / 36
  - Associate Membership Roster / **38** 
    - VPMIA Ten Years / 44

#### \* TECHNICAL ARTICLE

#### Advertisers Index

# The President's Corner

t's been an honor and a pleasure to serve as VPMIA's 50th President and it certainly has

been a fun-filled year. Being President is only as simple as the people you serve wish to make it for you and, in this organization that equals simple!

Late last April, PMPV offered VPMIA a complimentary tabletop at their annual tradeshow in Northern Virginia. Within 2 days of my emailing the membership for volunteers, Past President Dennis McNaughton contacted me and offered to "man" the booth. Also in April, I was able to

introduce Jim Ellwood, ICC HSTTP Consultant from the ICC High School Tech Program to Virginia Tech's Building Official, William Hinson, in hopes to "grow" this program in Virginia.

May is Building Safety Month and activities were happening all across the State—from the Demarree Brothers in Alexandria, Bill Aldridge in Christiansburg, over to Randy Pearce in Emporia, all points in between as well as at the beach!

In July, during our summer meeting at Graves Mountain Lodge, the General Membership unanimously approved the revised By-Laws that our very astute By-Laws Committee had worked on revamping for almost 2 years. With assistance from Jim Moore, Donald Mimms, and John Hudgins, the Certification/Training Committee was able to develop — and receive — DPOR approval for our 2012 PMG code update training.

Later in the year, Curt Campbell, Dustin McLehaney, Donald Mimms, Jon Sargeant, James

Anjam, and Richard Grace assisted in providing tradesman training in Chesterfield County as well as Chantilly.

In September, I attended the ICC Annual Conference where it was a pleasure to watch two-time, past VPMIA President, Guy Tomberlin, being sworn in as the incoming ICC President. In October, VPMIA had a tabletop for the first time at the Governor's Housing Conference along with folks from ICC, VBCOA, and

DHCD; this was a successful event in which we will continue to participate.

As we rolled into the New Year, all the planning ramped up for this, the 52nd Annual School of Instruction. The School of Instruction Committee, Awards Committee, Nominations Committee, and the Advertising & Yearbook Committee have been all very busy producing yet another successful SOI.

In closing, as I stated at the beginning of this letter, it is the people you serve that serve you — making all of this possible, and for that I am very grateful. A special thank you goes out to Jane Fitzgerald who works behind the scenes making this yearbook possible.

Respectfully,

Skip Harper President, VPMIA 2014-2015

# INSTALLING OUR MOST ADVANCED DUCT REQUIRES TWO OF NATURE'S MOST ADVANCED TOOLS.

For us, good enough has just never been good enough. Our newly improved GreenSeam®+ incorporates the perfect material to make it easier than ever to install. With just a wiggle, the pieces slide into place producing a Class 3 seal. Which means it's easier than ever to save time, labor and materials, without sacrificing quality or performance. It's pretty advanced stuff, and for more information you'll definitely want to check GreenSeamInd.com or call 1-800-248-2355.

Scan the code for more info or visit GreenScaming.com

GreenSeam<sup>®</sup>

1-800-248-2355 • GreenSeamInd.com • contact@greenseamind.com



## **VPMIA 52<sup>nd</sup> Annual School of Instruction**

## **SCHEDULE**

April 8, 9, and 10, 2015

Holiday Inn Front Royal 111 Hospitality Drive Front Royal, VA 22630 (540) 631-3050

WEDNESDAY, A	PRIL 8
--------------	--------

07:00 am - 08:15 am	Registration
08:30 am - 10:00 am	Propane Training Services— Changes to NFPA 58-11 and IFGC 2012Dennis Cruise
10:00 am - 10:30 am	Break
10:30 am - 12:00 pm	Copper Alliance— Copper and Copper Alloy Installation UpdateDale Powell
12:00 pm - 01:00 pm	Lunch (included with registration)
01:00 pm - 02:30 pm	New Age Casting—Common Corrosive IssuesPat McQuillan
02:30 pm - 03:00 pm	<b>Break</b> (sponsored by Otto Sales)
03:00 pm - 04:30 pm	Quantum Flow— Domestic Water Pressure Booster SystemsEd Ross
05:00 pm - 06:00 pm	President's Welcome
06:00 pm - 07:30 pm	<b>Buffet Dinner</b> (included with registration)
THURSDAY, APRIL 9	
08:30 am - 10:00 am	An Overview of VRF Heating and Cooling Systems (Part 1)Lee Smith

08:30 am - 10:00 am	An Overview of VRF Heating and Cooling Systems (Part 1)Lee Smith
10:00 am - 10:30 am	Break
10:30 am - 12:00 pm	An Overview of VRF Heating and Cooling Systems (Part 2)Lee Smith
12:00 pm - 12:15 pm	VPMIA General Membership Meeting (Part 1)
12:00 pm - 01:00 pm	Lunch (included with registration)
01:00 pm - 02:30 pm	Charlotte Pipe-Laboratory Plumbing Design & Special Waste Piping Systems
02:30 pm - 03:00 pm	Break
03:00 pm - 04:30 pm	CDP AccessCindy Davis and
	Shawn Strausbaugh
06:30 pm - 10:00 pm	VPMIA Banquet with Awards (included with registration)

#### FRIDAY, APRIL 10

8:00 am - 9:00 am	<b>Breakfast Buffet</b> (included with registration)
9:00 am - 12 noon	VPMIA General Membership Meeting (Part 2)
	Conference ends

Visit the website at www.VPMIA.org



#### **VPMIA's Foundation**

#### Vision Statement

VPMIA members are committed to providing code development leadership and continuous training that results in uniform application of the codes. We look for opportunities to partner with all who are impacted and strive to develop and deliver codes and standards that result in health, safety, and welfare protection for the public.

#### Mission

VPMIA is an association of code professionals dedicated to promotion of uniform enforcement and development of the codes throughout the Commonwealth to assure the health, safety, and welfare of its citizens and any one who may live, work, or visit the state of Virginia. The pursuit of this endeavor is achieved through close, open, and equal working relationships with design professionals, builders, contractors, material manufacturer's and others involved in the construction industry. VPMIA supports the ICC, its goals and mission.

#### Strategic Plan Mission

VPMIA's strategic plan is to advance our mission through training in order to promote better understanding of the benefits and efficiency of using model codes. The association promotes teamwork, while embracing fairness and respect to all involved parties, always maintaining open communications in every aspect to those who participate in the process.

#### VPMIA's Strategic Plan

#### **GOAL #1**

### Enhance and increase communications of VPMIA with the public

(Communications)

#### **Initiative action:**

- Actively promote a positive image of code enforcement's role in the community.
- Advertisements in trade, industry, state DHCD, and community publications.
- Commitment to code development to achieve the superior level of health, safety, and welfare for our citizens.

#### **GOAL #2**

#### Increase and expand education

(Training –Communications)

#### Initiative action:

- Encourage increased participation from all interested parties who interact with any and all aspects of code enforcement.
- Increase awareness of the educational benefits of the association.
- Promote credentialing programs provided by the state DHCD.

#### GOAL #3

## Uphold the highest levels of professionalism

(Leadership - Professionalism)

#### Initiative action:

- Instill and promote leadership values.
- Always display integrity.
- Adherence to code of ethics.
- Share knowledge at all levels.

- Maintain and promote certifications.
- Respect others.

#### **GOAL #4**

## Promote relationships with industry and related professional organizations

(Cooperation)

#### Initiative action:

- Participate in the code development process.
- Encourage cooperative working relationships with construction-industry professionals.
- Become involved as active or associate members to other professional organizations such as VBCOA, ICC, IAEI, and PMPV.
- Solicit speakers and provide speakers for these organizations to enhance communication
- Continue to actively participate in DHCD towards uniform application and development of the model building codes and standards.

#### GOAL # 5

### Broaden and expand VPMIA Membership (Membership)

#### Initiative action:

- Develop information package of the organization benefits.
- Provide more member services.
- Develop a more wide spread advertisement program for membership, including associate members.

#### GOAL #6

## Continue leadership and participation in code development process

(Leadership – Code Development)

#### Initiative action:

- Enhance and develop strategies for participation in International Code Council Code developmental process.
- Encourage participation on state and national committees.
- Provide financial support towards member participation in these activities.

#### **GOAL #7**

# Promote the adoption of the International Code Council family of model codes (Communications – Training)

#### **Initiative action:**

- Provide analysis and impact of benefits for industry, where necessary.
- Provide training for code enforcement officials and industry.
- Interact with DHCD to provide uniform enforcement of model codes.

#### GOAL #8

## **Ensuring financial viability** of VPMIA

#### Initiative action:

- Align financial resources to organizational outcomes.
- Achieve goal objectives.
- Operate within budgeted plan.



# TO YOUR MECHANICAL NEEDS

ColonialWebb, we are Your Partner specializing in Installation, Maintenance & Repair of HVAC, Refrigeration, Plumbing, and Electrical Systems.



#### Plumbing

Offering routine maintenance or 24-hour emergency service for any plumbing need from the simplest to the most complex.



#### Heating & Cooling

Offering maintenance programs renging from preventive to full coverage to operations and maintenance, we can design a program that perfectly fits your needs.



#### Electrical

Our clients count on us for a full range of electrical contracting for their commercial or industrial facilities. Providing service or a full upgrade including 24-hour emergency capabilities.

#### Serving VA In:

Charlottesville

Harrisonburg

Newport News

Norfolk

Richmond &

Washington DC

- Commercial
- Industrial
- Hospitals
- Schools
- Government

YOUR PROBLEM IS OURS. HOW CAN WE HELP YOU? CALL 804-916-1400 NOW.



# Atomic Plumbing Supports VPMIA



Shae 1968

FIONIC PLUMBING

& DRAIN CLEANING

www.atomicplumbing.com

757.464.2934

www.atomicplumbing.com

# St. Claire Consulting Inc.

## Your Code Connection

State of Virginia Approved Continuing Education Provider
DPOR # 2730000137

We support the Tidewater area Plumbing, HVAC and Construction Industry by providing:

Monthly Code Update Classes

Code Modification Submittals

Construction Consulting

Job Oversight

Don't wait; attend your Code update training now

Virginia adopted the 2012 ICC codes July 14 2014.

Since 2008

3197 Adam Keeling Rd.

Virginia Beach, Va. 23454

Ofc 757-496-0355 Fax 757-496-2594 WWW.SCCICODE.COM

#### ARTICLE I — Name, Seal, and Address

**Section 1.** The name of this organization shall be the Virginia Plumbing and Mechanical Inspectors Association, herein referred to as the Association.

Section 2. The seal shall be approved by the Board of Directors, herein referred to as the Board.

Section 3. The address shall be that of the Executive Secretary, unless otherwise approved by the Board.

#### ARTICLE II — Mission and Objectives

**Section 1.** The Association's mission shall be to promote and protect the health, safety and welfare of all Virginia citizens and of all others who may live, work, play and visit within the Commonwealth.

#### Section 2. The objectives of the Association shall be to:

- A. Promote uniform application of the Virginia Uniform Statewide Building Code.
- B. Actively participate in plumbing, mechanical and fuel gas code development at state and national levels.
- C. Provide opportunities for professional development by sponsoring or conducting training seminars.
- D. Partner with organizations that share the Association's mission and objectives.
- E. Encourage unity among code officials, governmental agencies and the private sector.
- F. Recognize members who make contributions that further the Association's mission and objectives.
- G. Maintain an organizational environment which promotes professionalism, mutual respect, mentoring, leadership and the pursuit of common goals.

#### ARTICLE III — Membership

#### Section 1. Categories of Membership.

- A. Active Membership shall be open to governmental employees actively engaged in plumbing, mechanical and fuel gas code enforcement as prescribed in the Virginia Uniform Statewide Building Code.
  - B. Associate Members shall be non-governmental employees interested or engaged in the building industry.
- C. Lifetime Membership is open to Active and Associate members in good standing who have made significant contributions that advanced or supported the Association's mission.
- D. Honorary Membership is open to individuals who are not currently members, but who have made significant contributions that advanced or supported the Association's mission.
  - E. Retired membership is open to Active or Associate members who have retired.
- F. Student Membership is open to students actively engaged in the study of engineering, building design/construction and plumbing/mechanical apprenticeship/technical programs.

#### Section 2. Membership shall be granted as follows:

- A. Application for Active, Associate, Retired and Student membership shall be submitted to the Executive Secretary on the Association's membership application form. Each application shall be reviewed, approved or disapproved by the Executive Secretary.
  - B. Honorary and special-offer type memberships shall be approved by the Board.
- C. Lifetime membership nomination forms shall be submitted to the Awards Committee Chair. The Awards Committee shall review and select the recipients.

#### Section 3. Dues.

A. Active, Associate, Retired and Student members shall pay dues and such dues shall cover the period from January 1 through December 31 of each year. Dues remitted after December 31 shall only cover the period until December 31 of the current year. Members whose dues are current shall be considered in good standing.

- B. Lifetime and Honorary members shall not be required to remit dues.
- C. Dues shall be established by the Board and listed on the Association's membership application form.
- D. Where any Active, Associate, Retired or Student member does not remit dues for two (2) consecutive years, the membership shall have expired and the member's name shall be removed from the roster. Expired memberships may be renewed in accordance with Article III. Section 2.A. (continued)



# #FERGUSON®

# COUNT ON US

1,350 locations. All 50 states. 300 showrooms.17,000 associates.

58 years in business.

At Ferguson, it's true that our inventory is huge. And our one-stop shopping for building products is the height of convenience. But there is one thing we supply that building professionals have come to rely on again and again for over 58 years – our people. Our associates make certain you can count on Ferguson – where friendly service, expertise, and a willingness to go the extra mile are never in short supply.



PLUMBING.
FIXTURES.
APPLIANCES.
LIGHTING.



Please visit us at one of our 69 locations throughout Virginia.

Visit our website for the location nearest to you.

FERGUSON.COM

Nobody expects more from us than we do®

© 2011 Ferguson Enterprises, Inc. All rights reserved.



# **2012 VIRGINIA CODES NOW EFFECTIVE**



ICC has your updated codes, valuable support and reference tools, and customized ICC training to master the new regulations.











AVAILABLE IN MULTIPLE FORMATS FOR ADDED FLEXIBILITY!











2012 VIRGINIA CONSTRUCTION CODE

2012 VIRGINIA RESIDENTIAL CODE

2012 VIRGINIA STATEWIDE FIRE PREVENTION CODE

2012 VIRGINIA PLUMBING CODE

2012 VIRGINIA MECHANICAL CODE

2012 VIRGINIA FUEL GAS CODE

2012 VIRGINIA MAINTENANCE CODE

2012 VIRGINIA REHABILITATION CODE

2012 VIRGINIA ENERGY CONSERVATION CODE

2012 VIRGINIA BUILDING AND FIRE CODE RELATED REGULATIONS

2012 VIRGINIA CODES, COMPLETE COLLECTION

Browse helpful references in the ICC Store to help your transition to the updated codes:

2012 SIGNIFICANT CHANGES IBC & NEC HANDBOOKS

2012 BUILDING CODE BASICS 2012 STUDY COMPANIONS & FLASH CARDS

LEARN MORE TODAY! 1-800-786-4452 www.iccsafe.org/2Virginia

#### Constitution and By-Laws, page 2

Section 4. Membership Meeting Voting.

- A. Only Active members in good standing shall have the right to vote.
- B. All members shall have the right to make and second motions and to participate in discussion of any motion before the membership

Section 5. Conduct.

A. All members shall be committed to the Association's mission and shall conduct themselves in accordance with the Association's Code of Ethics.

#### ARTICLE IV — Officers and Duties

Section 1. Officers shall be Active members in good standing and comprised of a President, Vice President, Secretary and Treasurer.

Section 2. Officers shall be elected and installed at the Annual School of Instruction, herein referred to as the SOI.

**Section 3.** Officer's terms shall be one year and officers shall serve no more than two (2) consecutive terms in the same office. The terms of the Officers shall begin at the close of the SOI and end at the close of the SOI the following year.

#### ARTICLE V — Districts and Directors

**Section 1.** District Directors shall be Active members in good standing and shall be comprised of one (1) director from each of the Association's four (4) districts as follows:

District I: Shall be the area, including all cities and towns that lie therein, created by the counties of Augusta, Arlington, Clark, Culpeper, Fairfax, Fauquier, Frederick, Greene, Highland, Loudoun, Madison, Orange, Page, Prince William, Rappahannock, Rockingham, Shenandoah, Spotsylvania, Stafford, and Warren.

District II: Shall be the area, including all cities and towns that lie therein, created by the counties of Alleghany, Amherst, Appomattox, Bath, Bedford, Bland, Botetourt, Buchanan, Campbell, Carroll, Craig, Dickenson, Floyd, Franklin, Giles, Grayson, Henry, Lee, Montgomery, Patrick, Pittsylvania, Pulaski, Roanoke, Rockbridge, Russell, Scott, Smyth, Tazewell, Washington, Wise, and Wythe.

District III: Shall be the area, including all cities and towns that lie therein, created by the counties of Albemarle, Amelia, Brunswick, Buckingham, Caroline, Charlotte, Chesterfield, Cumberland, Dinwiddie, Fluvanna, Goochland, Greensville, Halifax, Hanover, Henrico, King George, Louisa, Lunenburg, Mecklenburg, Nelson, Nottoway, Powhatan, Prince Edward, Prince George, Surry and Sussex.

**District IV:** Shall be the area, including all cities and towns that lie therein, created by the counties of Accomack, Charles City, Essex, Gloucester, Isle of Wight, James City, King and Queen, King William, Lancaster, Mathews, Middlesex, New Kent, Northampton, Northumberland, Richmond, Southampton, Suffolk, Westmoreland, and York.

**Section 2.** District Directors shall be elected and installed at the SOI. The terms of District Directors shall begin at the close of the SOI and end at the close of the SOI the following year.

#### ARTICLE VI — Board of Directors and Duties

Section 1. A Board of Directors is hereby established to manage the policies, business, property and affairs of the Association.

**Section 2.**Voting members of the Board shall be Active members in good standing and comprised of the Officers, District Directors, Immediate Past President, Executive Secretary and Chair of each standing committee.

- **Section 3.** Non-voting, ex-officio members of the Board shall be as follows:
  - A. Any Association member from Virginia serving on the International Code Council Board of Directors.
  - B. The VPMIA representative currently serving on the Executive Council of the International Code Council Region VII.
- C. The Deputy Director or his or her representative of the Division of Building and Fire Regulation at the Virginia Department of Housing and Community Development.
- D. The President, or his or her representative of the Virginia Building and Code Officials Association, Virginia Fire Prevention Association, and Virginia Chapter of the International Association of Electrical Inspectors.
- E. Any member of the Association, or of the Virginia Building and Code Officials Association serving as a Representative on the Board for Contractors of the Virginia Department of Professional and Occupational Regulation.

Section 4. The Board shall appoint an Executive Secretary for a maximum term of five (5) years, or as otherwise approved by the Board.

(continued)

#### Constitution and By-Laws, page 3

**Section 5.** The Board shall require the Treasurer to be bonded. The amount, timeframe and terms of the bond shall be approved by the Board. The Association shall pay the bond premium and any other costs associated with the bond.

Section 6. The Board shall appoint members to fill unexpired terms or vacancies on the Board within forty-five days.

**Section 7.** An executive session of the Board shall be conducted at the request of any member of the board, when approved by a two-thirds majority of the Board's voting members present. Only voting members of the Board and those individuals deemed necessary by the President to the purpose of the meeting are permitted to attend the executive session.

**Section 8.** The Board is hereby authorized to conduct business through electronic messaging, teleconference or other remote participation methods provided the quorum and voting requirements specified herein are observed.

A minimum of three (3) business days notice shall be provided by the President or their designated representative prior to the meeting.

**Section 9.** Board members shall, upon receipt of draft Board and Membership meeting minutes, review such minutes and advise the Secretary of any suggested modifications within five (5) business days.

**Section 10.** Duties and responsibilities of each Board member shall be as described in the Board of Directors Job Description Policy, approved by the Board.

Attend ANY of the Board of Directors meetings and THREE General Membership meetings throughout the year. Check the VPMIA website, www.vpmia.org for the most current meeting information.

#### **ARTICLE VII** — Committees

**Section 1.** The standing committees are: Advertising/Yearbook, Auditing, Awards, Bylaws, Certification/Education, Finance, Legislative, Nominating, Plumbing /Mechanical/Fuel Gas, SOI, Time/Place, Membership and Information Technology.

**Section 2.** Standing Committee chairs shall be appointed by the President, unless otherwise specified in this article, within 30 days following the close of the SOI. Members of the committees shall be appointed by the chair unless otherwise specified in this article.

**Section 3.** The following standing committees shall be comprised of a minimum of three (3) members including the chair:

- A. Advertising and Yearbook
- B. Auditing
  - 1. The Treasurer shall not serve on this committee.
- C. Awards
- D. By-Laws
- E. Certification and Education
- F. Finance
  - 1. The Treasurer shall serve as the chair.
- G. Information Technology
  - 1. The webmaster shall serve as the chair.
- H. Membership
  - 1. The Executive Secretary shall serve as the chair.
- I. Nominating
  - 1. The Immediate Past President shall serve as the chair.
- J. Plumbing/Mechanical/Fuel Gas.
- K. Time and Place.
- L. School of Instruction
  - 1. The Executive Secretary shall serve on this committee.
  - 2. The chair of the time and place committee shall serve on this committee.

(continued)



Commercial Plumbing and Gas Piping Company specializing in Supermarkets and Retail Construction.

Licensed in North Carolina, Virginia, and Delaware.

Phone: (919) 242-4003 Fax: (919) 242-4008

# Plumbing and HVACR Contractors: What PHCC

## Does for You

#### **Exclusive Business-Building Benefits**


Join PHCC today and take advantage of vast educational and training opportunities, be a part of efforts to influence legislation and regulations, participate in networking forums, and stay obreast of the latest industry news, breakthroughs, and solutions. PHCC membership is a risk-free investment in the success of your business... guaranteed to improve your bottom line!

Visit www.pmpv.org or call (800)947-7450









"When you are dealing with a problem and you are an active PMPV member, you stand a better chance of being perceived as a concerned business owner instead of just another angry contractor."

Get EVAN C. HIBBS
Evan Hibbs Plumbing
Portsmouth, Virginia

Connected

#### Constitution and By-Laws, page 4

Section 4. Legislative Committee shall be comprised of the committee chair and any member willing to serve.

**Section 5.** Special Ad Hoc committees shall be appointed by the President when deemed necessary by the President or the Board. The committee shall be comprised of a minimum of three (3) members and shall operate at the discretion of the Board. The committee chair will not have Board voting rights.

#### **ARTICLE VIII** — Meetings

Section 1. A minimum of two (2) membership meetings shall be held per year.

**Section 2.** First Membership Meeting shall be held at a time, Date and location approved by the Board. The meeting shall be for the purpose of receiving reports from the Officers, District Directors, committees and for any other business that may arise. A minimum of fifteen (15) Active members present shall constitute a quorum.

**Section 3.** The SOI shall be held at a time, Date and location approved by the Board. The date and location shall be approved a minimum of one (1) year in advance of the SOI. The SOI shall be for the purpose of conducting the Second Membership Meeting, providing educational programs, electing Officers, District Directors, receiving reports from Officers, District Directors, committees and for any other business that may arise. A minimum of fifteen (15) Active members present shall constitute a quorum.

**Section 4.** Meetings of the Board shall be held on the call of the President, but not less than three (3) times each year. A majority of the Board's voting members shall constitute a quorum.

**Section 5.** Special membership or Board meetings may be called by the President or the Board of Directors. Official notice of the meeting shall be sent by mail or electronically to the members a minimum of fourteen (14) days prior to the date thereof. The purpose of the meeting is to conduct business of the Association. A minimum of fifteen (15) active members present constitute a quorum for a special membership meeting or a majority of the Boards voting members for a Board meeting. Special meetings may be conducted using electronic messaging or teleconference.

#### ARTICLE IX — Parliamentary Authority

The current edition of Robert's Rules of Order Newly Revised is the Associations final Authority on all questions of procedure and parliamentary law not covered by the Constitution and By-laws nor by any special rules of order adopted by the Association.

#### ARTICLE X — Amendment of Bylaws

These bylaws may be amended during any membership meeting by a two-thirds majority of Active members present and voting, provided such amendment has been submitted in writing by any member to the Bylaws Chair not less than thirty (30) days in advance of a Board meeting for review and recommendation; and further provided such amendment has been posted on the Association's website not less than thirty (30) days prior to the membership meeting.

#### ARTICLE XI — Code of Ethics

We the members of the Association acknowledge that our profession has a direct and vital impact on the quality of life of all Virginia citizens and of all others who may live, work, play, and visit within the Commonwealth. We the members are therefore dedicated to the highest standards of professionalism, integrity, and competence, and we do pledge to adhere to the following principles of ethical behavior:

- Recognize that the health, safety, and welfare of the public are our top priorities and acknowledge that the primary function of government is to serve the best interests of the people.
- Consider our profession a distinct opportunity to serve society.
- Demonstrate honesty, integrity, and uniformity in the discharge of our duties.
- Treat all persons with courtesy and respect.
- Conduct ourselves in a manner which creates and maintains respect for the Association and the industry it represents.
- · Refuse to leverage our positions to secure advantage or favor for ourselves, our family, or friends.
- Refrain from representing private interests in any business or affairs of the Association.
- Remain loyal to the Virginia Plumbing and Mechanical Inspectors Association and pursue its mission and objectives in a manner consistent with the public good.

### Customer Service is what we do!



# We are Manufacturers' Representatives/Distributor's for some of the finest commercial products in the plumbing industry.

Specializing in clean water, we concentrate not only on the plumbing contractor and wholesaler but also the architect and engineering communities as well. With specialty items such as Rain and Grey water Collection, Grease Interception solutions and "Buy American" compliant products we can help you design Green/LEED buildings of the future. Our sales territory covers the states of Virginia, Maryland and Eastern North Carolina.





# OVER 90 YEARS OF QUALITY SERVICE









# RADIANT HEATING

- HVAC
- MEDICAL GAS
- BACK FLOW CERTIFICATION
  - DESIGN BUILD
  - LICENSED P.E.
    - 3D BIM
  - SBE CERTIFIED
  - eVA REGISTERED

# L.A. LACY, INC.

1809 Broadway Street Charlottesville, VA 22902 434-296-7542 434-293-9073 www.lalacy.com

Industrial - S

Schools - Hospitals



Where Quality and the Environment Come Together

# Plumbing Fire Protection Mechanical Systems

Working as a team, Committed to Quality and our Customers

> Bryant Group, Inc. 7891-B Beechcraft Avenue Gaithersburg, MD 20879

301-670-2700 Fax 301-670-2720

Ronald D. Bryant, President Ron.Bryant@bryantgroupinc.net

R. Bruce Colton, Vice President Bruce.Colton@bryantgroupinc.net

Serving Delaware/D.C./Maryland/Pennsylvania/Virginia/West Virginia


## Acknowledgments

his Yearbook is funded with advertising from industry members and friends who support the mission of VPMIA. Please join me in acknowledging each advertiser listed on page 3 for their contribution. We are fortunate to have such strong support that advertisement income repeatedly covered all, or most of this publication's printing costs. Please take time to visit and personally thank our Tabletop Exhibitors listed on page 35 (some of whom are advertisers as well).

I thank the following for their contributions to the 2015
Yearbook: Contributing authors:
Lee Clifton of ICC and Luis
Escobar of ACCA; Active
members: Jesse Hurt, Paul
Rimel; Advertising and Yearbook Committee members:
John Seay, Ron Bladen, and
Jane Fitzgerald, Fitzgerald Art
& Design; and Printing services:
Christiana Giel, Doyle Printing.

**Bill Aldridge,** Chairman Advertising & Yearbook Committee

### FITZGERALDART DESIGN



GRAPHIC DESIGN
ILLUSTRATION
COMMISSIONS

Jane E. Fitzgerald
703.527.1238
www.fitzart-d.com



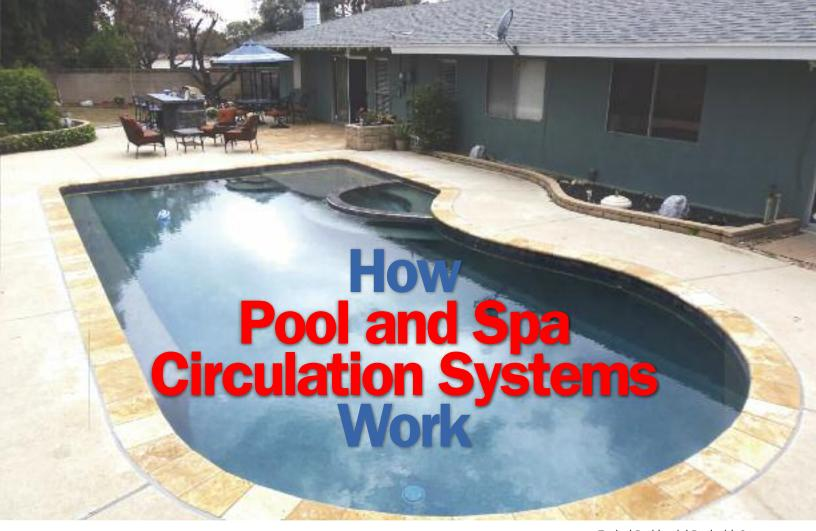
Make a note: Information on this Summer's SOI will soon be posted on VPMIA's website www.VPMIA.org



# VPMIAS Very poor associate

#### **OFFICERS**

OTTICERS					
President	Skip Harper				
Vice President	Curtis Campbell				
Secretary	Richard Grace				
Treasurer	Dustin McLehaney				
Executive Secretary	Geary Showman				
DIRECTORS					
Director at Large	Paul Rimel				
District 1 Director	James Anjam				
District 2 Director	William Aldridge				
District 3 Director	Donald Mimms				
District 4 Director	David Harris				
COMMITTEE CHAIRS					
Advertising/Yearbook	Bill Aldrich				
Audit/Finance	Paul Rimel				
Awards	John Seay				
By-laws/Parliamentarian	Dustin McLehaney				
Cert./Education/Training	Skip Harper				
Information/Technology	Skip Harper				
Legislative	Ronald Clements				
Nominating	Paul Rimel				
Plumbing, Mechanical, & Fuel Gas Codes	Shawn Strausbaugh				
School of Instruction	Dennis Martinelli				
Time/Place	Wayne Kushner				
Ad Hoc Committee Chairs					
Building Safety Month	Bill Aldridge				
Joint Conference	Curtis Campbell				
VBCOA Liaison	Shawn Strausbaugh				



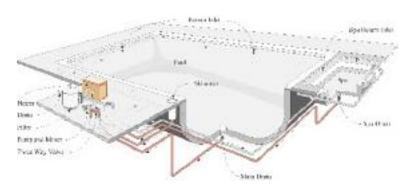
Typical Residential Pool with Spa

n this article we will take a close look at the circulation and piping requirements for pools and spas that are noted in the 2012 International Swimming Pool and Spa Code™ (ISPSC™. It is important in the inspection of pool and spa installations to understand how pools and spas work. The pump is the heart of a circulation system, which keeps the water in constant motion through the pipes and support equipment, where it is filtered, heated and chemically treated. There are various valves, gauges and meters that direct the water-flow through the system.

#### **Operation**

In a typical circulation system water is drawn from the pool or spa through the suction outlets to the pump. In the engineering of a pool and spa circulating system this is commonly referred to the *Suction* side of the system. The water is pushed out of the pump, through the filter system and back to the pool or spa. This is referred to as the *pressure* side of the system. This side of the system is where most pools and spas use a heating system and sanitizing equipment. Sanitizing equipment should be installed, in most cases, after the water has been filtered

and heated, so as not to damage equipment through direct contact with the sanitizers. Section 319 of the ISPSC requires the equipment to be capable of introducing the correct quantity of sanitizer necessary to maintain the appropriate levels under all conditions of its intended use. Chemical feed systems when installed shall be installed in accordance with the manufactures specifications. The chemical feed pump is required to be wired so that it cannot operate unless there is adequate return flow to disburse the chemical throughout the vessel as designed.



(Continued on next page)



#### (Circulation Systems, continued from page 25)

#### Design

A circulation system as stated in Section 311.2 consist of pumps, piping, return inlets and outlets, filters, and other necessary equipment are to be provided for the complete circulation of water. Wading pools and spas are to have a separate dedicated filtering system except for residential aquatic vessels.

#### **Turnover Rate**

*Turnover rate* is the amount of time it takes to circulate the entire water volume through the circulation system once. Proper turnover is important, because, if water circulates too slowly, it is more likely to grow stagnant and breed algae, insects such as mosquitoes and disease causing germs. The minimum required turnover rate for a permanent in ground residential pool as required by Section 810.1 is 12 hours. The system shall be designed to give the proper turnover rate based on the manufactures specified maximum flow rate of the filter, with a clean media condition of the filter. Table 407.2 in Chapter 4 require that Class A, B, and C public pools turnover rate hours equal 1-1/2 times the average depth of the pool in feet not to exceed 6 hours. Wading pools are to be I hour. Once the turnover rate for the pool or spa and the total capacity in gallons (liters) has been determined, the flow rate can be calculated. Flow rate expressed in gallons per minute (gpm) or liters per minute (Lpm) is calculated by dividing the capacity (gallons/liters) by the turnover rate in minutes: Flow rate = capacity  $\div$  turnover rate [hours] x 60 [minute]

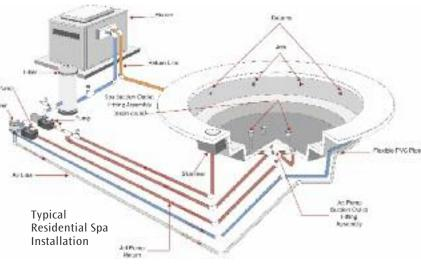
Example: It has been determined that a swimming pool with a capacity of 30,000 gallons must have a turnover rate of 12 hours. What flow rate will achieve a 12 hour turnover? Flow rate = capacity  $\div$  (turnover rate in hours x 60 minutes) Flow rate = 30,000 gallons  $\div$  (12 hours x 60 minutes.) Flow rate = 30,000 gallons  $\div$  720 minutes = 42 gpm

The piping in the circulation system must be sized so that the water piping, at the calculated flow rate does not exceed the recommended velocity.

#### **Velocity and Friction Loss**

The pipes and equipment in a circulation system must be large enough to handle the required flow rate, without pushing the water to fast. A good example would be to try and blow a cup full of milk through a straw in a minute or less. In a large straw the milk will travel more slowly than in a small straw. If you're the pump, the one minute is the required turnover, and the straw is the pipes and equipment. It is easy to see over time, the lower velocities cause less wear and tear on the pipes and equipment.

The term velocity refers to the speed of water, measured in feet or meters per second (fps or mps), through a pipe line or individual piece of equipment in the hydraulic



system. Section 311.3 requires that the water velocity in return lines not exceed 8 feet per second and the water velocity in suction piping comply with the APSP-7 Standard for Suction Entrapment. Water flow should never exceed recommended maximum velocities through the circulation system for two reasons. First high velocities can contribute to suction entrapment incidents an, where a bather is trapped by the suction created by rapid water flow and turbulence around a drain or suction fitting. This is a particular danger for children, who are too small to break away. High velocities also put stress on the piping and circulation system. The APSP-7 Standard for Suction Entrapment reguires the maximum water velocity in branch suction piping shall be limited to 6 feet per second (fps) (1.829 mps) when one of a pair is blocked. In normal operation then, the branch suction piping velocity is 3 fps (0.914 mps). All other suction piping velocities shall be 6 fps (1.829 mps) for public pools or 8 fps (2.438 mps) for residential pools. Sizing charts are available from manufacturers of PVC pipe, which illustrate flow rates in feet per second. In essence, the calculations are already done for you, which can streamline the process of checking your piping systems.

#### Pump

A typical aquatic vessel circulation system will include a pump to provide for circulation of the pool water. The pump shall be capable of providing the flow required for filtering the pool water and filter cleaning, if applicable, against the total dynamic head developed by the complete system. The intake protection is ensured by Section 313.3 requiring that a cleanable strainer, skimmer basket, or screen be provided for public aquatic vessels, upstream or as an integral part of circulation pumps, to remove solids, debris, hair, and lint on all pressure filter systems.

Service and maintenance needs of equipment are an important part of this code. Section 313.4 requires the location of pumps and motors to be accessible for inspection and service in accordance with the manufactures instructions. Section 313.6 states that shutoff valves are required to be installed on the suction and discharge sides of pumps that are located below the waterline and shall be accessible.

#### **Return Inlets**

Section 314.4 states that there shall be one return inlet for each 300 square feet (27.87 m<sup>2</sup>) of pool surface area, or fraction thereof with the exception of onground storable pools.

In the design of a return system, the general direction of the water flow should be toward the deep end and from the bottom towards the surface. Return inlets are sometime installed in the pool walls, floors, or both. Where skimmers are used, the return inlets should be located so

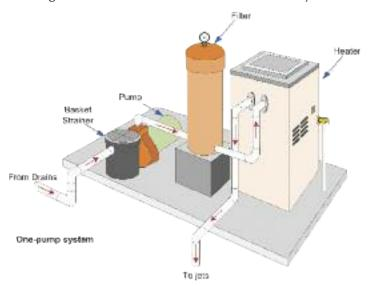


as to help bring floating particles within range of the skimmers. Compliance with ISPSC Sections 314 will ensure the proper distribution of water flow and chemicals why not constituting a hazard to the bather.

#### **Skimmers**

The provisions of Section 315 apply to skimmers for all aquatic vessels with the exception of portable residential spas and portable residential exercise spas. Removing surface water is important, because it contains the most contaminants. The water is moved from the surface of the pool and or spa through skimmers or overflow gutters by the circulation pump. Section 315.2 requires a surface skimming system be provided for public aquatic vessels. However there is an exception for Class D public pools designed in accordance with Chapter 6. This chapter covers public pools and water containment systems for aquatic recreation.

Section 315.2 requires that surface skimming systems be designed and constructed to skim the surface when the water level is maintained within its operational perimeters. Table 315.3 has been provided for the proper sizing of automatic surface skimmers where they are used



as the sole overflow system. At least one surface skimmer shall be provided for the square foot areas or fractions there-of, noted in Table 315.3.

Many large residential and public pools have a perimeter gutter system (a continuous trough running all around the pool) instead of a skimmer. The gutter opening, at the waterline catches a thin sheet of overflow water and which is routed from the gutter, through pipes to a surge tank and, from there back to the pump. Where a perimeter type surface skimming system is used as the sole surface skimming system, the system is to extend around not less than 50% of the aquatic vessel perimeter. These systems shall be connected to a circulation system with a system surge capacity of not less than 1 gallon for each square foot (40.7 liters per square meter) of water surface. The capacity of the perimeter overflow system and related piping is permitted to be considered as a portion of the surge capacity. A perimeter overflow system not commonly found in permanent inground residential pools is allowed by Section 315.2 in place of skimmers. Water level is critical when using gutters, to ensure proper skimming action. You will find that there are additional and sometime more restrictive requirements by state and local public health authorities and local jurisdiction for public pools.

#### **Heaters**

The provisions of Section 316 apply to heaters of all aquatic vessels. Heaters are to be sized in accordance with manufactures instruction. The installation of these heaters, along with related piping and accessories are governed by the International Fuel Gas Code, International Mechanical Code, International Energy Conservation Code, NFPA 70 or the In-

ternational Residential Code as applicable in accordance with Section 102.7.1. There are five basic types of pool/spa heaters: Gas or oiled-fired heaters; Heat pumps; Solar heaters; Radiant heat systems; and Electric.

Radiant heat systems; and Electric.
Section 316.4.1 requires a
means to monitor water tempera-

ture. We are not only concerned with the comfort of the bather and protection from scalding, but the water balance, evaporation, chlorination, and algae growth (warmer temperatures encourage growth).

This 2012 edition of the ISPSC Code and Commentary is also available. It includes the complete ISPSC with commentary after each section and also includes the APSP-7 Standard for Suction Entrapment Avoidance.

Lee Clifton, Director of Plumbing, Mechanical, Fuel Gas Resources (PMG) for the International Code Council (ICC) has 40 years of experience in the Plumbing, Mechanical, and Fuel Gas Industry. His career began as a second generation plumber, working for his father at Clifton Plumbing Inc. in Tampa, Florida. He retired from the City of Los Angeles in 2007 as a Principal Inspector after 21 years of service.

# Got Questions ??? SMACNA's Got Answers

# You can count on SMACNA for technical interpretations of our standards...

Visit www.smacna.org/technical and send us your technical inquiry. We'll get back to you with an answer promptly.

SMACNA standards and manuals address all facets of the sheet metal and HVAC industry from duct construction and installation to indoor quality, from energy recovery to metal roofing systems, to welding and commissioning.

#### SMACNA Contractors Go by the Books They Helped Write

SMACNA Contractors have been setting HVAC industry standards for more than 70 years. It's one thing to go by the book and try to follow the standards someone else decides for you. It's quite different to set the standards of quality the entire industry follows.

SMACNA Contractors have used their knowledge to develop the measures of quality, excellence and professionalism to meet the needs of the HVAC industry.

- · Commercial
- Institutional
- Residential
- Industrial





Sheet Metal and Air Conditioning Contractors' National Association 4201 Lafayette Center Dr. • Chantilly, VA 20151 • www.smacna.org



# 2013 AWARDS 2014



#### **OUTSTANDING SERVICE**

#### **Gordon I. Dameron Active Award**

1981-1982	Kenneth R. Synder, Jr.	1997-1998	Kathleen T. Dye
1982-1983	Jesse R. Hurt	1998-1999	
1983-1984	George H. Williams, Jr.	1999-2000	Michael D. Thuot
1984-1985	Robert M. Broome	2000-2001	Guy Tomberlin
1985-1986		2001-2002	John B. Seay, Jr.
1986-1987	Paul M. Adams	2002-2003	Dennis Martinelli
1988-1989	Paul Hostetler &	2003-2004	Geary Showman
	Joseph Hall	2004-2005	James T. Moore
1989-1990	Dennis W. McNaughton	2005-2006	Wayne Kushner
1990-1991	Floyd Proffitt	2006-2007	James Anjam
1991-1992	Jeffrey Shawver	2007-2008	Richard Witt
1992-1993	Tommy Cantrell	2008-2009	Paul Rimel
1993-1994	Hassel E. DeShazo	2009-2010	Richard Grace
1994-1995	Doug Stover &	2010-2011	Skip Harper
	Jack Rhoden	2011-2012	Curt Campbell
1995-1996	Robert D. Carroll	2012-2013	Shawn Strausbaugh
1996-1997	Roy N. McFarland, Jr.	2013-2014	Dustin McLehaney
			,

#### LIFETIME MEMBERSHIP

#### D. Paul Jack Active Award

1988-1989 1989-1990 1990-1991 1991-1992 1992-1993 1993-1994 1994-1995 1995-1996 1996-1997 1997-1998	Edward J. Baldwin, Jr. George H. Williams, Jr. Kenneth R. Snyder, Sr. Jesse R. Hurt Douglas Stover Ernest "Bud" Lester Paul Hostetler Paul M. Adams Michael D. Redifer Hassel E. DeShazo Kathleen T. Dye	2001-2002 2002-2003 2003-2004 2004-2005 2005-2006 2006-2007 2007-2008 2008-2009 2009-2010 2010-2011 2011-2012	Larry Dehaven Lawrence Nuckols Roy McFarland, Jr. Guy Tomberlin Stephen P. Borders Charles Gerber James T. Moore Geary Showman Dennis Martinelli John B. Seay, Jr. Wayne Kushner
1997-1998	Hassel E. DeShazo	2010-2011	John B. Seay, Jr.
1999-2000 2000-2001	 William F. Hines	2012-2013 2013-2014	Richard Witt Emory Rodgers

#### **CODE DEVELOPMENT LEADERSHIP**

#### Jack A. Proctor Sr. Active Award

2011-2012	Guy Tomberlin	2013-2014	Shawn Strausbaugh
2012-2013	Richard Grace		-

#### **OUTSTANDING SERVICE**

#### **David L. Carr Associate Award**

pin 2004-20 ant 2005-20 frice 2006-20 n, Jr. 2007-20 der 2008-20 luncy 2010-20 urie Crigler 2013-20 s 2013-20 einle	007 008 Jay Otto 009 010 Richard (Dick) Maher 011 012 Tom Harlan 013 Vic Hines
einie Roberts	
	ant 2005-20 rice 2006-20 n, Jr. 2007-20 ler 2008-20 uncy 2010-20 urie Crigler 2011-20 yler 2013-20 einle

#### LIFETIME MEMBERSHIP

#### John A. Otto Associate Award

1988-1989	Cecil F. Hardee, Sr.	2001-2002	Laurie/Danny Crigler
1989-1990	J. Richard Maher	2002-2003	Dave Johnson
1990-1991	David L. Carr	2003-2004	
1991-1992	Robert W. Price	2004-2005	
1992-1993		2005-2006	
1993-1994	Billy E. Leeder	2006-2007	David Maupin
1994-1995	James B. Muncy	2007-2008	
1995-1996	Thomas C. Roberts	2008-2009	
1996-1997	Tom Kreutzer	2009-2010	
1997-1998	James S. Steinle	2010-2011	Jay Otto
1998-1999	John Otto	2011-2012	Mike Thuot
1999-2000		2012-2013	Jonathan D. Sargeant
2000-2001	Herbert L. Joyner	2013-2014	



Plumbing Consulting Hydronic Heating Project Management Class "A" License #069344 Laurie/Daniel Crigler 935 Good Hope Church Road Aroda, Virginia 22709 E-mail: office@Idassociatesinc.com (540) 948-6230 (540) 948-5617 Fax




**Cynthia L Shifflett, Agent** 8767 Seminole Trail, Ste 104 Ruckersville, VA 22968 Bus: 434-990-1818 www.cynthiashifflett.com

State Farm, Bloomington, IL 1211999



# **Implementing Manual S**

n 2012, Virginia recognized ANSI/ACCA 3 Manual S for Residential HVAC Equipment Selection. Since going into effect state-wide (and nation-wide in the model codes), ACCA received feedback from all sectors of the industry to improve Manual S. So ACCA undertook a multi-year revision effort that culminated in the new version recognized by the American National Standards Institute in 2014. This article is an introduction to the contents of this updated, code-recognized standard.



#### **REVISION BASICS**

One look at the new Manual S and you might be overwhelmed by the size difference. But the changes are predominately to layout, the equipment selection principles remain the same. The following is the basic information about the revised format:

- The book is split into two parts: the first part is normative and covers the requirements, while the second part is informative and is comprised of explanations / examples / appendices.
- The requirements in the normative part (only 22 pages) are now written in mandatory language for ease of enforcement by code officials; the sections of this normative part are:
  - N1 Definitions and General Requirements.
  - N2 Equipment Size Limits.
  - N3 OEM Verification Path.
- Glossaries for terms and acronyms have been added.

The revised Standard does have some non-formatting revisions that should be noted. Specifically:

- All oversize limits were reviewed and criteria expanded in recognition of new equipment capabilities.
- The new Standard explicitly addresses sizing requirements for multi/variable-speed equipment offerings.
- The rationale for the Normative Section N2 sizing limits is clearly presented in Appendix 20.

#### **EQUIPMENT SELECTION PROCEDURE**

The equipment selection procedures have not changed since the previous version of the Standard. They are,

however, stated up front in Section N1, and apply to all equipment types. As a refresher, the steps for contractors are as follows:

## 1. Begin with the load calculation per ACCA Manual J.

There will be two loads: a peak heating load (Winter), and a peak cooling load (Summer).

2. Get original equipment manufacturer (OEM) performance data for the equipment they're interested in.

This data will contain specific values for how the equipment performs (e.g., total and sensible capacity, external static pressure, etc.) for various conditions (e.g., condenser entering air temperature, fan speed, etc.) and usually comes in table format.

- Determine the blower Cfm values (for cooling and heating).
  - a. Using the home's sensible heat ratio (SHR), they'll calculate airflow value. Specifically, they'll use the equation  $CFM = \frac{BFHIRE_{DESE}}{\Delta T \times 1.1 \times ACF}$  where CFM is the target airflow

in cubic feet per minute;  $Btuh_{sens}$  is the home's sensible cooling load;  $\Delta T$  is the temperature difference in the air between the inlet and outlet of the furnace or cooling coil; 1.1 is a physical constant; and ACF is the Altitude Correction Factor.

- **b.** The actual blower Cfm will be determined from the OEM performance data.
- **4. Determine a target entering air condition** (for cooling and heating).

This will include the dry-bulb and wet-bulb temperatures of the air entering the equipment from the conditioned space air; any changes caused by the return air duct (e.g., if they're located in unconditioned space); and any changes caused by bringing in outdoor air and mixing it with return air.

- 5. Extract capacity values from OEM performance data for the design conditions used to produce the load calculation.
  - **a.** The data presented by the OEM will usually not exactly match the conditions for the home (e.g., CFM, entering dry- and wet-bulb temperatures, etc.). This may require that the designer interpolate from the data provided by the OEM to find the actual capacity for the equipment at the design conditions.
  - **b.** Please see the caution below about using AHRI ratings for sizing the equipment.

#### Luis Romeo Escobar Manager of Codes & Standards, ACCA

- 6. Select equipment that conforms to the sizing limits contained in Section N2 of Manual S.
  - **a.** The capacity value calculated in the previous step must fall within the acceptable range given for each equipment type.
  - **b.** Manual S explicitly states that cooling equipment SHALL NOT be sized for load spikes due to occasional periods of unusually high loads (e.g., entertainment).

#### 7. Document the design.

Manual S requires that the designer save copies of each step of the process; this documentation may be requested at the AHJ's discretion to verify compliance with the requirements.

If you'd like to see an example step-by-step equipment selection, please see The New HVAC Equipment Sizing Code: An Introduction to ACCA Manual S, by Wesley Davis in the 2009 VPMIA yearbook at www.vpmia.org.

#### **Equipment Types Covered**

- AHRI cooling-only equipment
- AHRI-certified heat pump equipment (single-, two-, and variable-speed)
- Electric heating coils
- Fossil fuel furnaces
- Water boilers

- Water heaters used for space heat
- Dual fuel systems
- Ancillary dehumidification equipment
- Humidification equipment
- AHAM appliances
- Direct evaporative cooling equipment

#### **CAUTION: USE OF AHRI RATINGS FOR SIZING**

AHRI-rated equipment is evaluated at air temperatures of 80°F db / 67°F wb entering the indoor unit, and 95°F entering the outdoor unit. This provides a standard testing point for equipment capacity and efficiency, but makes the AHRI rating value inappropriate for use in equipment sizing and selection. No one wants an 80°F indoor space temperature in the summer! And not every location will have a 95°F outdoor design temperature. So, interpolation of OEM expanded data is needed to obtain correct equipment performance.

#### SIZING LIMITS SPECIFICS

Table 1 (See next page) is an extract from Manual S that contains an overview of the new size limits for cooling-only, heat pump, electric heating coils, furnaces, and water boilers.

#### **HEAT PUMPS SIZING LIMITS**

You'll notice some differences for the sizing limits for heat pumps, an equipment type that is very common

across the state. The first difference is that the minimum sizing limit has been lowered from 0.95 to 0.90 x the Manual J cooling load. This allows for smaller equipment, which would run longer and thus be able to remove more moisture from the indoor environment. The revised Standard also has new maximum limits for multi- and variable-speed equipment: 1.30 and 1.35 x the cooling load, respectively. This allows greater application of this equipment, while still ensuring that proper humidity control is provided.

#### FREE Resources for ICC Members

ACCA has developed a wide variety of technical information to address the educational needs of code officials. In a special arrangement with the International Code Council, any ICC member can become a member of ACCA by visiting http://www.iccsafe.org/MyICC/Documents/ACCA\_Membership\_Application.pdf, thereby getting access to ACCA educational material.

By becoming an ACCA member, you'll have access to the full archive of ACCA Town Hall presentations. On 5 June 2014, ACCA held a presentation entitled, *What's New with ANSI/ACCA Manual S* (Residential

(Continued on page 33)



To ensure good fortune when choosing cast iron pipe, always look for the CISPI mark. It stands for quality cast iron made in America.



#### Manual **S** (Continued from page 31)

Heat Pump

Only

Equipment Selection), which goes into detail about the content of the revised Standard.

Also available for free view on the ACCA codes page (www.acca.org/standards/codes) is a three part video series entitled. What Code Officials Need to Know About HVAC System Design. This video series is targeted directly at code officials and covers load calculations (Manual J), equipment selection (Manual S), and duct sizing (Manual D). The three-part series runs slightly over two hours. •

Luis Romeo Escobar is the Manager of Codes & Standards at ACCA - The Indoor Environment & Energy Efficiency Association. He manages the development, maintenance, and revision of ACCA's national standards, and leads the association's codes activities by representing the interests of ACCA members and allies at the International Code Council (ICC), the International Association of Plumbing and Mechanical Officials (IAPMO), the National Fire Protection Association (NFPA), and with code officials around the country. His other duties include responding to member's technical questions, creating technical bulletins and presentations, authoring articles for IE3 magazine, software sensitivity analysis, and providing administrative assistance to the Quality Assured Contractors Program. He joined ACCA in 2011, and holds a Bachelor of Science in Mechanical Engineering from the Johns Hopkins University.

Not an issue (determined by the limits for total cooling capacity).

IADLE I								
Overview of Size Limits for Residential HVAC Ed						Equipment		
Equipment a	Tested and Rated by the Attributes of Local Climate	Issue	Minimum (deficient) and Maximum(excessive) Capacity Factors. d					
		Cooling	Single-Speed Compressor		Multi- and Variable-Speed Compressor			
AHRI	Capacity (Btuh)	Air-Air	GLHP °	GWHP f	Air-Air	GLHP °	GWHP f	
Air-Air and	Mild Winter	Total	0.90 to 1.15 1.25 0.90 to 1.20 <sub>multi</sub> or 1.30 <sub>variable</sub> 1.30 <sub>m</sub> or 1			1.30 <sub>m</sub> or 1.35 <sub>v</sub>		
Water-Air Cooling-Only	Cooling-Only Has a Latent	Latent	Minimum = 1.00. Preferred maximum = 1.50 (may exceed 1.5 if no reasonable alternative				e alternative).	
& Heat Pump		Sensible	Minimum = 0.90. Maximum determined by total and latent capacities.				08.	
Air-Air and	Cold Winter	Total	Maximum capacity = Manual J total cooling load plus 15,000 Btuh; Minimum factor = 0.90				factor = 0.90	
Water-Air				Latent capacity for summer cooling is not an issue.				

- a) Central ducted; ductless single-split; ductless multi-split equipment. AHRI: Air Conditioning, Heating and Refrigeration Institute.
- b) Mild winter: Heating degree days for base 65°F divided by cooling degree days for base 50°F less than 2.0. Cold winter = 2.0 or more.
- c) Latent cooling load: Manual J sensible load divided by Manual J total load less than 0.95. No latent load = 0.95 or more.
- d) Minimum and maximum capacity factors operate on the total, latent, and sensible capacity values produced by an accurate Manual J load calculation (per Section 2 of the Eighth Edition of Manual J, version 2.0 or later). Multiply a size factor by 100 to convert to a percentage. For example, 1.15 excess capacity = 115% excess capacity.
- e) GLHP: Ground loop heat pump (water in buried closed pipe loop).

Sensible

No Latent

Cooling load

f) GWHP: Ground water heat pump (ground water from well, pond, lake, river, etc., flows though equipment and is discarded).

Electric Heating Coils	Furnaces; Heat Pump supplement; emergency	Load (Btuh)	Maximum KW	Minimum Capacity Factor	Maximum Capacity Factor
		≤ 15,000	5.0	Satisfy Load	See Maximum KW
		> 15,000	See Min and Max	0.95	1.75

Minimum and maximum capacity factors operate on the heating load produced by an accurate Manual J load calculation. Multiply a size factor by 100 to convert to a percentage.

Natural Gas, Oil, Propane Furnaces	Duty	Minimum Output Capacity	Maximum Output Capacity
	Heating-only		1.40
	Heating-Cooling Preferred	1.00	1.40
	Heating-Cooling Allowed		2.00

Minimum and maximum capacity factors operate on the heating load produced by an accurate Manual J load calculation. Multiply a size factor by 100 to convert to a percentage. For heating-cooling duty, blower performance must be compatible with the cooling equipment.

Electric, and	Duty	Minimum Output Capacity	Maximum Output Capacity	
Fossil Fuel Water Boilers	Gravity or forced convection terminals in the space, water coil in duct or air-handler.	1.00	1.40	



#### MANUFACTURERS REPRESENTATIVE

#### Representing These Premier Manufacturers

AMES COMPANY: Fire system backflow and fluid control

FEBCO: Backflow prevention devices for irrigation and water service

MUELLER STEAM SPECIALTY: Strainers, check valves, butterfly valves, and specialties

RAINWATER HARVESTING: Engineered solutions for rainwater harvesting, storm water storage, and grey water

distribution from Rainwater Management and Brae

RINNAI: High-efficiency tankless water heaters and home heating solutions

SAFE-T-COVER: Aluminum and fiberglass backflow enclosures

THERMACO: "Trapzilla" and "Big Dipper" Oil and grease removal systems

WATTS DRAINAGE: Specification drains, interceptors, carries and other specialties by Blücher

WATTS WATER TECHNOLOGIES: Backflow prevention products, pressure regulating devices, ball and butterfly valves, plus other water system products for commercial, industrial and residential applications

AQUATIC: Fiberglass and acrylic bath ware, including whirlpools and handicap accessible bathing fixtures

BEMIS/CHURCH: High quality toilet seats that meet any need for residential and commercial applications

**DURAVIT:** Leading supplier of sanitary ware ceramics, bathroom furniture, accessories and wellness ideas

ELKAY: Stainless steel sinks, faucets, and accessories, plus water coolers and drinking fountains for residential and commercial use

GEBERIT: Concealed installation systems for residential wall-hung toilets, as well as bath waste and overflows for bathtubs

HANSGROHE: Stylish and innovative water delivery for the shower, bath and kitchen

SLOAN VALVE COMPANY: Electronic and manual flush valves, sensor faucets, and water free urinals

CHARLOTTE PIPE AND FOUNDRY: Complete system of cast iron, PVC, CPVC, ABS, Flowguard Gold, and Chem Drain acid waste. Pipe and fittings for commercial, industrial, and residential applications

**DORMONT:** Flexible stainless steel connectors for natural gas, liquefied propane (LP) gas, and a wide-array of other liquids and gases

**HOLDRITE:** Secondary piping support devices, acoustical abatement products, other engineered solutions

MISSION RUBBER: Flexible rubber couplings, gaskets, no-hub and heavyweight couplings for plumbing, waterworks and industrial

OATEY-SCS: Plumbing chemicals, cements, drains, tubular products and specialties manufactured by Oatey, Hercules, Harvey, Cherne and Dearborn

ORION: Acid waste and high purity piping systems for commercial and institutional applications

PLUMBEREX: Specialty plumbing products to include under lavatory covers and insulation

**POLYSTAR:** Advanced copolymer polypropylene piping system from Orion

TRACPIPE: Corrugated stainless steel gas piping for residential and commercial applications

WATTS PURE WATER: water filtering and treatment solutions

# 2015 Tabletop Exhibitors

AIR CONDITIONING CONTRACTORS
OF AMERICA
Ron Bladen



CAST IRON SOIL PIPE INSTITUTE

Dave Jaffe



CHARLOTTE PIPE & FOUNDRY COMPANY
Vic Hines



MORGAN THERMAL CERAMICS
David Kies



NEW AGE CASTING Bick Singh



OTTO SALES, INC. Jay Otto



GREENSEAM INDUSTRIES
Christian Nauman



THE JOYCE AGENCY
Jonathan Sargeant
Todd Joyce
Keith Coughlin
Paul Amos,
Cydney Johnstone



VBCOA
Paula Johnson

## VPMIA Past Presidents and Charter Members (\*= Deceased)

1988

1989

1990

1991

1992\*

1993

1994

1997

1998

2001

2002 2003/2004

2005

2006

2007 2008

2009

2010

2011

2012

2013

2014

1995/1996

1999/2000

I PAST PRESIDENTS		
CHARLES E. MANNION	1963*	LESLIE A. COURTNEY
PAUL C. KING	1964*	JIMMY A. ENGLISH
GORDON I. DAMERON	1965*	DOUGLAS L. STOVER
D. PAUL JACK	1966*	ROBERT M. BROOME
FRANK B. BOSMA	1967*	PAUL D. HOSTETLER
U. EARL ALLEN	1968*	DENNIS W. McNAUGHTON
HARRY CONTE	1969	JOHN S. TRENARY
JAMES B. JONES	1970*	MICHAEL D. REDIFER
L. W. FURMAN	1971	KATHLEEN T. DYE
GEORGE H. WILLIAMS	1972*	HASSEL DeSHAZO
W. T. DRAKE	1973*	ROY N. McFARLAND, JR.
BENJAMIN BIANCO	1974	CLEATIS DYE, JR.
J. L. SHIFFLETT	1975	CHARLES GERBER
HOMER O. DENNIS	1976	GUY TOMBERLIN
JULIAN E. MEREDITH	1977*	GEARY SHOWMAN
EDWARD T. PARSONS	1978*	MICHAEL THUOT
EDWARD J. BALDWIN, JR.	1979	JOHN SEAY
HENRY A. RODÉS	1980*	DENNIS MARTINELLI
RUDOLF SCHROECK	1981*	JOHN MILLS
JESSE R. HURT	1982	R. WAYNE KUSHNER
CHARLES DEDIAN	1983	ROBERT ADKINS
KENNETH R. SNYDER, SR.	1984	BANE COMPTON
LAWRENCE J. NUCKOLS	1985	RON BLADEN
JOHN W. THURSTON	1986*	PAUL RIMEL
WILLIAM F. HINES	1987	

#### CHARTER MEMBERS

#### ACTIVE

- \* MR. U. EARL ALLEN
- \* MR. E. W. BAUGHAN
- \* MR. FRANK BOSMA
- \* MR. E. R. CARR
- \* MR. EUGENE COBANKS
- MR. M. D. COOPER
- \* MR. GORDON I. DAMERON
- \* MR. JAMES B. JONES, JR.
- \* MR. PARL C. KING
- \* MR. CHARLES E. MANNION
- \* MR. JOHN B. MASON
- MR. CURTIS H. NUNALLY
- \* MR. WILLIAM G. PRIDDY

#### **ASSOCIATE**

- \* MR. JOSEPH E. BAKER
- \* MR. T. C. BROWN
- \* MR. CHARLES E. WESSMAN

#### **LADIES AUXILIARY**

- \* MRS. RUTH BIANCO
- \* MRS. ANN COBANKS
- \* MRS. IRMA DRAKE
- MRS. RUTH JACK
- MRS. MARGARET KING
- MRS. SONIA SCHROECK
- MRS. SHIRLEY WILLIAMS



Join us this week to enjoy the local scene with our friendly group. As this Yearbook goes to press, activities for spouses are being planned for Wednesday, Thursday and Friday morning.

Stop by the Registration desk for updated information on the plans.

Spouses attending the SOI may join in any of the activities as our guests.

#### **2014-2015 Roster as of February 2015**

June Seay (President) VPMIA (John) 280 Coles Rolling Road Scottsville, VA 24590 434-286-3139 seayit2@yahoo.com

Jane Fitzgerald (Vice President) VPMIA (Ron Bladen) 5716 7th Street, North Arlington, VA 22205 703-527-4210 (H) 703-527-1238 (W) msfitz13@verizon.net

Cathy Harper (Secretary) VPMIA (Skip) 571 Factory Mill Rd. Bumpass, VA 23023 540-556-2375 (H) 804-683-9337 (W) cathyoharper@yahoo.com Sherry D. Rimel (Treasurer)
VPMIA (Paul)
1159 New Hope Road
Staunton, VA 24401
540-688-7106 (H)
rimelsd@gmail.net
sherry.rimel@wwrc.virginia.gov

Ann Cousins VPMIA (Paul) 237 Southlake Place Newport News, VA 23602 (757) 875-1463 (H) (757) 719-7633 (C) Pamco12@verizon.net

**Joyce Hurt** 

Lifetime Member VPMIA (Jesse) 18060 James Madison Hwy. Gordonsville, VA 22942 540-832-3767 jessehurt@ntelos.net Joyce Jackson VPMIA (Clarence) 9013 Pole Run Road Disputanta, Virginia 23842 804-966-8511 jbjackson@courts.state.va.us

Tammy Kushner VPMIA (Wayne) 124 Woodward Ct Front Royal VA 22630-6836 tkush32@comcast.net

Ethel Showman VPMIA (Geary) 1221 St. Luke Road Woodstock, VA 22664 540-459-2789 eshowman@shentel.net Mary Thuot VPMIA (Michael) 3197 Adam Keeling Road Virginia Beach Va 23454 757-496-0355 mthuot2686@aol.com

Sandy Tomberlin VPMIA (Guy) 1358 Ebenezer Road Bluemont, VA 20135 540-554-2765 (H) 703-324-1817 (W) sandytomberlin@wildblue.net

### FIRE RATED ENCLOSURE SYSTEMS

### DRYERWRAP™

- UL and ULC listed for 1-hour protection inside rated wood frame construction
- Flexible, 1/2" thick
- Tested on 30 gage 7" round and 26 gage 10" x 4" rectangular duct
- Dryer vents in multi-family housing



### **Benefits**

- Optimized installation costs
- Optimized installation space
- More flexible than alternative wraps
- Improved safety with applications specific testing



With nearly 30

fire exposures, the FireMaster

trusted to hold

the line in a fire.

line can be

years real world and laboratory



Commercial kitchen exhaust ducts and Air ventilation ducts

The first to develop flexible fire resistive duct enclosures, marketed under the brandname of FireMaster, for commercial kitchen grease and air ventilation ducts.

- High temperature 2192°F (1200°C) fire rated solutions
- Do not age, become brittle, or shrink during in-service
- UL Environment verification of mold resistance and low/no VOCs
- Fully encapsulated in reinforced aluminum facings for easy handling and installation
- Less then 25/50 Smoke and Flame Rating (ASTM E84)
- Patented low bio-persistent fibers for safer handling





THERMAL CERAMICS

PO Box 923 • Augusta • Georgia • 30903

NASales@morganplc.com

### **VPMIA Associate Members**

2014-2015

Lifetime members are listed in blue

Barbe, Phillip S., Jr.
Backflow Technology, LLC.
PO Box 1575
Sterling, VA 20167
703-450-5898
703-450-4108 Fax
Backflow07@aol.com

Bennett, Bill President The Plumbing Dr. 1063-B West Broad Street Falls Church, VA 22046 703-525-9280 Drbill1@theplumbingdr.com

Brown, Jeremy NSF International 789 Dixboro Road Ann Arbor, MI 48189 734-395-4667 brown@nsf.org

Bryant, Ronald D.
President
Bryant Group, Inc.
7891 Beechcraft Avenue
Gaithersburg, MD 20879
301-670-2700
301-670-2720 Fax
ron.bryant@bryantgroupinc.net

Burkert, Chris Capital Inspections P.O. Box 1321 Centreville, VA 20120 703-222-8826 cab2326@aol.com

Cartwright, Shelton
Territorial Manager-VA, WV & MD
WaterFurnace International
145 Birdwood Court
Charlottesville, VA 22903
434-296-9348
Shelton.Cartwright@waterfurnace.com

Clifton, Lee
ICC-PMG
Director of Plumbing Programs
Los Angeles District Office
5360 Workman Mill Road
Whittier, CA 90601
888-422-7233 x3287
LClifton@iccsafe.org

Colton, Richard B.
Master, Inc.
7891 Beechcraft Ave
Gaithersburg, MD 20879
301-252-3308
301-258-7368 Fax
bruce.colton@bryantgroupinc.net

Crigler, Laurie & Daniel Life Member L & D Associates 935 Good Hope Church Road Aroda, VA 22709 540-948-6230 540-948-5617 Fax lcc@ldassociatesinc.com

Diggs, David Branch Manager Ferguson-A Wolseley Company 505 Garrett Street Charlottesville, VA 22902 434-971-7000 David.Diggs@ferguson.com

Edwards, Herb Harry Eklof & Associates 3401 Pennsy Drive Landover, MD 20785 301-772-7347

Escobar, Luis
Technical Services Engineer
ACCA
2800 Shirlington Road
Arlington, VA 22206
703-824-8870
Luis.Escobar@acca.org

Fox, Steve Hydro Designs 210 Vickers Drive Milford, DE. 19963 301-741-7073 sfox@hydrodesignsinc.com

Griffith, Randolph President Griffith Group, Ltd. 12155 O'Bannon's Mill Road Boston, VA 22713-4160 540-547-5100 540-547-3420 griffithrw@msn.com Harlan, Tom Manufacturer Representative Morgan Thermal Ceramics, Inc. 515 White Marsh Road Centreville, MD 21617 410-758-3880 Harlan@myshorelink.com

Harris, Gregory M. Independent Technical Trainer PO Box 454 Warrenton, VA 20188 703-869-2829 grappler77@yahoo.com

Hibbs, Evan C.
President
Evan Hibbs Plumbing
957 Chautaqua Ave
Portsmouth, VA 23707
757-393-7401
757-393-7403 Fax
evan@evanhibbs.com

Hines, Vic Senior Field Technical Representative Charlotte Pipe & Foundry Co. 3425 Manor Grove Circle Glenn Allen, VA 23059 (P) 804-241-2426 (F) 804-348-9893 vhines@charlottepipe.com

Jaffe, Dave Cast Iron Soil Pipe Institute-CISPI 1064 Delaware Avenue, NE Atlanta, GA 30316 732-677-6959 DJaffe@CISPI.org

Johnstone, Cydney The Joyce Agency 3933 Avion Park Court Chantilly, VA. 20151 804-240-8014 cydney@thejoyceagency.com

Junker, John DuctMate Industries 210 5th Street Charleroi, PA 15022 412-736-9070 JJunker@Ductmate.com



# MANUAL J DONE THE WRIGHT WAY





# Welcome to the









# **NewAge of Epoxy Soil Pipe**

### APPLICATIONS

### Medical Facilities

Hospitals, Trauma Centers, Laboratories, Dialysis Clinics, Research Facilities

### Enhanced DWV

Kitchens, Bars, Soda Machines, Grease Interceptors, Waterless Urinals, High Efficiency, Casinos

### Destructive Elements & Environments

Marítime, Corrosive Soils, Rainwater, Boiler Rooms, Sustainable Buildings with waste volumes flowing from 20% to 50% less.

### High Occupancy Structures

High Rises, Malls, Shopping Centers, Schools, Colleges, Universities, Arenas, Stadiums, Theatres, Convention Centers, Office Complexes

### Assisted Living Centers

Convalesent Homes, MOBs

### COST

A cost effective alternative to CPVC, acid waste, glass pipe. duriron, & stainless steel. We offer a solution to existing pipe materials, sizes & specifications.

### **EPOXY COATING TESTING**

- High temperature waste testing
- 4. Temperature cycling testing
- 5. Flame resistant

### INSTALLATION

Standard installation practices

### PRODUCTS

No Hub from 1-1/2" to 15" & Couplings

### SPECIFICATION & STANDARDS

ASTM - A888

CISPI 301

ASTM 1277, 1540 & C564 - Regular & HD Couplings EN 877 Coating Specification & Testing



# For the life of the building.

12630 West Airport Blvd. . Suite 100

Sugar Land, TX 77478 Phone: (281)565 0928

Fax: (281)565-0929 Email: info@NewAgeCasting.com

Toll Free: 1.866.791.7055 NewAgeCasting.com



### **Associate Members continued**

Kelley, George President GSSN 102 Lipizzaner Court Stephens City, VA 22655 540-514-7615 gssn-corp@hotmail.com

Knizner, Marty ATS Inc. LLC (President) 7620 Penn Belt Drive Forestville, MD. 20747 301-735-3001 Fax 301-735-6829 martyats@aol.com

Kreutzer, Tom Woodbridge Plumbing, Inc. 2705 Code Way Woodbridge, VA 22192 703-494-9666 703-494-0739 FAX

Leonard, Gary E.
President
Leonard-Splaine Company, Inc.
13300 Occoquan Road
Woodbridge, VA 22191
703-494-2855
703-494-8305 FAX
Leonard.gary@hotmail.com

Lindsey Sr., James E. Lindsey Brothers, Inc. 865 Newtown Road Virginia Beach, Va. 23462 757-497-4633 757-497-0924 FAX Marlond, Allen L.A. Lacy Inc. 1809 Broadway Street Charlottesville, VA. 22902 434-296-7542

Martin, H.W. Bill Tidewater Plumbing, Heating, & AC 1440 Braden Crescent Norfolk, Va. 23502 757-855-6112 bm23502@msn.com Maupin, David Life Member W.E. Brown, Inc. 915 Monticello Rd Charlottesville, VA 22902 434-295-1177 434-979-1394 FAX dave@webrown.com

Meyer, Richard 30 Cannon Bluff Drive Stafford, Va. 22554 540-226-9606 dick.meyer@gmaic.com

Milhoan, Susan PMPV P.O. Box 11128 Norfolk, VA. 23517 800-947-7450 info@pmpv.org

Moore, Clarence Senior Plumbing Designer 11936 Old Washington Highway Glen Allen, Va. 23059 804-512-9715 moore10813@comcast.net

Moore, David (3) Brandt Engineering, Inc. 2840 Polo Parkway, #200 Midlothian, VA 23113 804-794-6656 dmoore@beiric.com

Mugass, Mark B. A-A Annandale PHC, Inc. 7368 McWhorter Place Annandale, VA. 22003 703-256-2222 703-941-0000 Fax mbmugaas@yahoo.com

Muncy, James B. Life Member President, MAMS, Inc. 7711 Mendota Drive Richmond, VA 23229 804-288-5664 804-282-1620 Fax O'Brien, J. Vincent John Y. Wright Company, Inc. 6111 Atlantic Ave. Virginia Beach, Va. 23451 757-435-8101 757-489-4918 Fax vincent@johnywright.com

Otto, Jay Life Member Jay Otto Enterprises, Inc. P.O. Box 6005 Ashland, Va. 23005 804-387-3001 jayotto@ottosales.com

Philbrick Jr, Kenneth Neil President Philbrick, Inc. 4999 Portsmouth Blvd. Portsmouth, Va. 23701 757-488-8367 757-488-0915 FAX neil@philbrick-inc.com

Radford, Robert Viega LLC. 510 Burnside Street Annapolis, MD. 21403 410-960-1165 bob.radford@viega-com

Rahmani, Bruce President Falcon HVAC, Inc. 21625 Ashgrove Court Sterling, Va. 20166 703-450-7777 703-450-6311 Fax brucer@falconhvac.com

Rao, Jr., Charles T. Richmond Marketing, Inc. 2535 Mechanicsville Turnpike Richmond, VA 23223 804-643-7355 804-643-7380 Fax rmi@ricmrk.com



### **Associate Members continued**

Sargeant, Jonathan D.
Specification Sales
The Joyce Agency
3933 Avion Park Court Suite B102B
Chantilly, VA 20151
(703) 946-5848
7038662332 Fax
JSargeant@thejoyceagency.com

Sawning, Jason L.
Philbrick, Inc.
4999 Portsmouth Blvd.
Portsmouth, Va. 23701
757-488-8367
757-488-0915 Fax
jason@philbrick-inc.com

Sennett, Rick
President
CTS
7830 Backlick Road, Suite 401
Springfield, VA 22150
571-238-4805
Rick@CTSincva.com

Simounet, Craig President, Capital Mechanical, LLC 45037 Moran Drive Dulles, VA 20166 703-443-9323 703-433-9579 Fax csimounet@aol.com Smith, James S. Lifetime Member 5900 A Thurston Ave. Virginia Beach, Va. 24355 757-464-2934 757-464-2934 FAX

Sovern, Robert J.
Atlantic Constructors, Inc.
1401 Battery Brooke Parkway
Richmond, VA 23237
804-222-3400
804-233-5970 FAX
robertsovern@atlanticconstructors.com

Stakes, Don
Discount Plumbing
3020 Arizona Avenue
Norfolk, Va. 23513
757-497-2115
757-857-6173 FAX
don@discountplumbinginc.com

Steinle, Jim Life Member Owner Atomic Plumbing 1377 London Bridge Road Virginia Beach, VA 23453 757-464-2934 757-363-8403 FAX Jim@atomicplumbing.com Thuot, Micheal St.Claire Consulting Inc 3197 Adam Keeling Road. Virginia Beach, Va. 23454 757-496-0355 757-496-2594 FAX mt@sccicode.com

West, Charles H. Wells 7 West, Inc P.O. Box 129 Murphy, NC 28906 828-837-2437 828-837-3152 FAX cwest@wellswest.com

Wines, Ali PMPV/VAPHCC PO Box 6 Centerville, Va. 20122 800-947-7450 800-947-7415 Fax info@pmpv.org

Wood, Tommy CEO Woodbridge Plumbing, Inc 2705 Code Way Woodbridge, VA 22192 703-494-9666 703-494-0739 FAX twood@woodbridgeplumbing.com

Quality Sales & Service Since 1924

Virginia Registration #2701005193A

# SERVICE TODAY

W. E. Brown, Inc.

Plumbing - Heating - Air Conditioning - Electrical 915 Monticello Road • Charlottesville, VA 22902 24 Hour Emergency Service

Dave Maupin (434) 951-8712 dave@webrown.com PH (434) 295-1177 FAX (434) 979-1394 1-800-W E Brown Become part of a movement that makes a difference.

Take advantage of training and mentoring opportunities within a group that nurtures future leaders.

Join online today at www.VPMIA.org.





In the past ten years,

much was accomplished: there were increased state-wide, training opportunities - there were continuing partnerships with DPOR and DHCD - the facilitation of mentoring programs - VPMIA was named the ICC Chapter of the Year in 2011 - named ICC Merit Chapter of the Year in 2005 - the establishment of an active website: www. VPMIA.org - the promotion of **Building Safety Month - participa**tion in VTEC - VPMIA celebrated its 50th Anniversary in 2012 - its 50th School of Instruction in 2013 participated in four Joint Conferences: 2005 in Hampton, 2008 in Wytheville, 2011 in Virginia Beach, and 2013 in Richmond - Annual Schools of Instruction have taken place in Blacksburg, Charlottesville, Fredericksburg, Front Royal, Richmond, Staunton, Virginia Beach, and Winchester - VPMIA members Steve Shapiro, Bill Dupler, and Guy Tomberlin have served as President of ICC. We can do more.

# comfortable every day Making the world more

Navien leads the industry in condensing technology with ligh efficiency tankless water heaters and combi-boilers.

cost PVC venting options, 's' gas connections and a strong varranty. Plus the ultimate in comfort for everyone — reliabilit

Discover how Navien can make your world more omfortable for retrolit, commercial or new construction

# E E NPE-A

105 to 150 nd turn down ralls

NHB-Boiler Only



The Leader in Condensing Technology

Represented by...

×

8 • \*

m

=

EASY

70

o

•

TANKLESS





46 - VPMIA SOI 2015

(CTS) Couplings, Adapters, Tees, Valves and Elbows Available in 1 1/4", 1 1/2" and 2"

TECTITE" provides the only large diameter push fittings available today that offer FULL component replacement. The cap, grab ring, retaining ring and o-ring can each be easily replaced.





PRVs-36E / DUAL CHECKS / STRAINERS 1/2", 3/4" & 1"

5 year warranty - Check, Valve, Strainer 50 year warranty - Connection

First dual check & push strainer in the marketplace

3401 Pennsy Drive + Landover, MD 20785 + 800-556-7556 + 301-772-1700 + Fax 301-772-0319 3001 Impala Place • Richmond, VA • 23228 • 804-266-0079 • Fax 804-266-0280



Thanks to the 30% federal tax credit, a flood of inexperienced, questionably trained dealers are now offering geothermal. While some companies allow anyone to sell their products, WaterFurnace requires an ongoing commitment to the most extensive training and education programs in the industry.

WaterFurnace only invests in dealers who are passionate about offering the finest in products and service, and are less concerned with simply being the cheapest. That's why WaterFurnace is the most recognized and respected name in residential geothermal. Or maybe it's because WaterFurnace units use the clean, renewable energy found in your backyard to provide savings up to 70% on heating, cooling and hot water. Or is it thanks to the industry's best warranty? Decide for yourself. For more information contact Shelton Cartwright, Jr., your Virginia Territory Manager... or be prepared to deal with a flood of your own.

FOR ADDITIONAL INFORMATION CONTACT:

### Shelton Cartwright, Jr.

WaterFurnace Virginia Territory Manager Cell: (260) 446-9280

Email: shelton.cartwright@waterfurnace.com





visit us at waterfurnace.com







	5,00	ety, Town, Municip Header Infor			
Contractor Perfunical Corese #		BOQUISED ATTACHABLES ATTACHED Share of two good appointing analytication of ANA Front and appointing analytication of ANA Front and appointing analytication of ANA Front and appointing analytication of ANA Front ANA Front and ANA Front ANA Analytication for Northina Analytication (analytication description)		- 38 38	
Home Address (Street or Lots, Black					
PARK LEARLISATE ULATE Design Conditions Thinker Type-raise Individual Type-raise Individ	· •	3 3 - 3	Building Decorption (Front	Anna	
Tred ther Gats			Number of Styles	No.	
HVAC EQUIPMENT SELEC	DOM: inc	MINORSHIP TO THE PERSON NAMED IN COLUMN TWO IS NOT THE PERSON NAMED IN COLUMN TWO IS NAMED IN COLUMN TWO			
Heating Equipment Data Equipment Type Trained Marketing Millerine Model Replied output Equipment The Enter Space of the Millerine Th		Cooling Squigment Data toxigment top: As I restroy to SUID SI model Toxic Coding Capacity baseting Capacity		(solit list)	Coda sp (Ne sp (Ne Freeze
Author/tentroposput (secule		<ul> <li>Latert Earling Co.</li> </ul>			11111111
HVAC DUCT DISTRIBUTIO	N SYSTEM	W DESIGN (INC MIN	M1.11	Burt Makerals the	
Senige de Bore Soulpreent Drough 63P Soul-Destra Pressons (James Analishin Destra Pressons (ASP)	KC WC	Lampers napply duct: Lampers! inform (fuct). Total I Plantine Lampes Frincison Ranes	105	Flarkflett frett Linck Breshiltett Dat	card, Flax Stoot settl. Stoot noted, Silver open brand, Flax, Stoot Swist, Shart copta, Other (good
decow the had calcinotes equit	THE REAL PROPERTY.	TOTAL CONTRACTOR		and the section of the section	THE RESIDENCE OF THE PERSON NAMED IN
disse, Tumbers and the starm, man	de se theye			estra principal	per masser in
Contractor's Printed Name				Date	

## Residential Plans Examiner's HVAC Review Form

The information you need for a quick and simple evaluation of the HVAC system's design, all in one place.

ACCA developed this form to facilitate the enforcement of the Virginia Residential Code by VPMIA members. The form can be customized with your department's logo and is available for free download at

www.acca.org/standards/codes/system-design-review-form

For free ACCA membership, please complete and submit the application found at <a href="http://www.iccsafe.org/MyICC/Documents/ACCA">http://www.iccsafe.org/MyICC/Documents/ACCA</a> Membership Application.pdf.

# Check out these other ACCA resources for code officials at <a href="www.acca.org/codes">www.acca.org/codes</a>:

- Brochures addressing the verification of ACCA Manuals J (load calculations), D (duct sizing), and S (equipment selection)
- Three part video series, What Code Officials Need to Know About HVAC System Design
- Bob's House, a residential HVAC design case study

For technical support contact: Luis Romeo Escobar Manager, Codes and Standards luis.escobar@acca.org

